



5MP

2.8-12mm Motorised Lens 30M IR

IP

CVP9325DEIREL-IP5M-Z

Concept Pro 5MP IP Enhanced Low Light Motorised External Dome Camera

The CVP9325DEIREL-IP5M-Z model is an IP camera that has been designed to deliver the highest image quality for external environments. This external dome features a 2.8-12mm motorised lens, smart infrared LEDs with 30m illumination range, and provides crisp 5-megapixel video. It comes equipped with alarm and audio functionality as well as a power output for the most advanced installation needs. This camera is also designed for excellent compatibility with the Concept Pro range of network video recorders.



Deep Learning Motion Detection

Reduce false motion detection alarms by up to 95% using new Deep Learning Motion Detection technology. Trained with deep learning algorithms, the camera can recognise and trigger motion detection events only if a person is detected in the specified area. As a result, false alarms from sources such as lights, animals, foliage, weather, and other objects are effectively filtered and reduced.



Intelligent, Efficient Bit Rate Control

Reduce camera streaming bit rates by up to 90% by using Variable Bit Rate (VBR) or VBR+ smart bit rate control settings. These dynamic features maximise overall image quality while minimising camera stream bit rates. This results in lower network bandwidth usage and extended recording storage retention time.



Internal Cable Connections

The installers needs have been carefully considered in the design of this product, utilising internal cable connections to aid in the ease of installation, reducing the need for complicated work in impractical installation areas.



Number Plate Capture

Configure the camera to operate as a Number Plate Capture camera at up to 30m/70mph with just a few simple configurations.

KEY FEATURES

- Max. 25FPS @ 5MP
- 2.8-12mm Motorised Lens
- Up to 30m Smart IR Illumination
- Deep Learning Motion Detection
- H.265 Video Codec & VBR+ Smart Bit Rate Control
- Alarm & Audio I/O

OTHER FEATURES

- PoE/DC12V/AC24V Power Input
 & DC12V Power Output
- True WDR, ATW, BLC, Defog, 3D-DNR
- Manual Regions of Interest
- ONVIF Profile S Compliant



CVP9325DEIREL-IP5M-Z

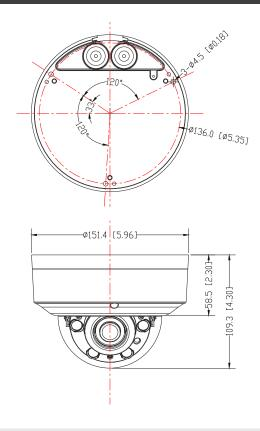
Concept Pro 5MP IP Enhanced Low Light Motorised External Dome Camera



SPECIFICATION

Model/Fe	ature	CVP9325DEIREL-IP5M-Z
	Video Output Type	IP
	Image Sensor	1/2.8" Progressive Scan CMOS
	Signal System	PAL/NTSC
		Enhanced Low Light Performance
	Min. Illumination	Colour: 0.003 Lux @ (F1.4, AGC ON)
Camera		B&W: 0 lux with IR LEDs on
	Electronic Shutter	Auto/Manual, 1/25 to 1/5,000s
	S/N Ratio	≥48.8dB
	IR LEDs	x4
	IR Illumination Range	Max. 30m
	IR Control	Auto/Off
	Adaptable IR	Auto
	Pan/Tilt/Rotation Range	Pan: 0°-353°, Tilt: 0°-70°, Rotation: 0°-227°
Lens	Lens Type	Motorised
	Mount Type	Built-in
	Focal Length	f=2.8-12mm
	Aperture	F1.4
	Angle of View	H: 95.9-29.8°, V: 67.3-22.3°, D: 123.7-36.51°
	Focus	Auto/Manual
	Iris	DC Iris
Video	Compression	H.265/H.264 with VBR+ Smart Codec Option
	Streaming Capability	Triple Streaming + SVC Stream
	Resolution	2592x1944, 2592x1520, 2304x1296, 2048x1536, 1920x1080, 1280x1024,
	T leading in	1024x768, 1280x720, 704x576, 704x480, 640x480, 640x360, 352x288, 352x24
		Stream 1: Max. 25FPS @ 2592x1944
	Frame Rate	Stream 2: Max. 25FPS @ 640x480
		Stream 3: Max. 25FPS @ 640x480
	Bit Rate Control	CBR/VBR/VBR+
	Bit Rate	Stream 1: 1,000-8,000kbps Stream 2: 600-2,000kbps Stream 3: 600-2,000kbp
	Day/Night	True D&N with ICR (Auto/Day/Night/Schedule)
	Backlight Compensation	Yes
	Wide Dynamic Range	True WDR
	White Balance	ATW/Manual (Indoor/Fluorescent/Outdoor)
	Gain Control	Auto
	Noise Reduction	3D-DNR (Auto/Manual)
	Region of Interest	Manual (Max. 8 Regions)
	Defog	Yes
	Slow Shutter	Off/X2/X4/X8
	Image Setting	Mirror/Flip
	Image Adjustment	Brightness, Contrast, Colour, Sharpness
	Privacy Masking	Yes (Max. 4 Areas)
	Motion Detection	Yes (Max. 4 Areas)
	Tamper Detection	Yes
	Deep Learning Motion Detection	Yes (Human Detection)
	Deep Learning Video Analytics	+
	Transmission Distance	Max. 100m over Ethernet
	Number Plate Capture	Yes (Pending User Configuration), Max. 30m.70MPH
	Ethernet	x1 RJ45 10M/100M Ethernet
	Protocol	IPv4, IPv6, IGMP, ICMP, ARP, TCP, UDP, DHCP, RTP, RTSP, RTCP, DNS
Network	FIOLOGOI	DDNS, NTP, SMTP, FTP, UPnP, HTTP, HTTPS, SSL/TLS
	Interoperability	ONVIF Profile S, HTTP/RTSP API
	ONVIF Channels	Max. 4 Streams
	Streaming Method	Unicast/Multicast
	Max. User Access	x10
	Edge Storage	MicroSD (Snapshot), Local PC (Snapshot/Recording)
Interface	Video Interface	
	Alarm Interface	Alarm In x1, Alarm Out x1
	Audio Interface	Audio In x1, Audio Out x1
	Audio Compression	G.711u-law (8kHz)
	RS-485	- '
	Control Protocol	N/A
	Reset Button	Yes
General	Power Supply	PoE/DC12V/AC24V
	Power Consumption	PoE: Max. 13W, DC12V: Max. 10.8W, AC24V: Max. 14W
	Power Output	DC12V (Max. 100mA)
	Operating Temperature	-20°C to +50°C
		-20°C to +50°C 0% to 90%
	Operating Humidity	
	Ingress Protection	IP66
	Vandal Resistance	IK10
	Housing Materials	Aluminum Diecasting
	RAL	RAL9010 Pure White
	Dimensions	Ø151.4mm × (H) 109.3mm
	Net Weight	≈900g
	Gross Weight	≈1,100g

DIMENSIONS



ORDER CODE

CVP9325DEIREL-IP5M-Z

Concept Pro 5MP IP Enhanced Low Light Motorised External Dome Camera

OTHER PRODUCTS IN THE RANGE

CVP9325DLIREL-IP8M-Z

Concept Pro 8MP IP Deep Learning Motorised External Dome Camera

RECOMMENDED ACCESSORIES

CP-BASE-2-V2

• CP-WM-2-V2 • CP-PLM-V2

• CP-CM-V2 • CP-TM-2-V2 CP-RC-V2

Concept Pro Large Junction Box Concept Pro Large Pendant Mount Concept Pro Large Wall Mount Concept Pro Pole Mount

Concept Pro Corner Mount
Concept Pro Large In-ceiling/Tile Mount
Concept Pro Rain Cap

• CAT6-305 305m CAT6 Cable (Green) • VA-SW4/8/16POE-IP 4/8/16 Channel PoE Switch



CVP9325DEIREL-IP5M-Z

Concept Pro 5MP IP Enhanced Low Light Motorised External Dome Camera



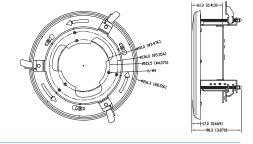
ACCESSORIES

CP-TM-2-V2

Concept Pro Large In-ceiling/Tile Mount



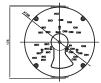
DIMENSIONS



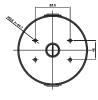
CP-BASE-2-V2

Concept Pro Large Junction Box





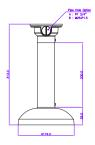




CP-PM-2-V2

Concept Pro Large Pendant Mount

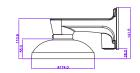


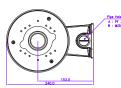


CP-WM-2-V2

Concept Pro Large Wall Mount



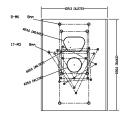




CP-PLM-V2

Concept Pro Pole Mount (can be combined with CP-BASE-2-V2)



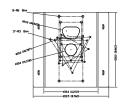




CP-CM-V2

Concept Pro Corner Mount (can be combined with CP-BASE-2-V2)







CP-RC-V2